## Standard Materials and Construction

FRAME: 5½" x 16 GA. galvanized steel hat channel. BLADE: Airfoil shaped, double skin galvanized steel

construction, 65/8" wide.

LINKAGE: Plated steel tie bar and crank plates with stainless

steel pivots contained in jamb.

**AXLES**: ½" square plated steel. **BEARINGS**: Heavy duty molded nylon.

SEALS: Vinyl on blades and stop angles, and stainless steel

at jambs.

FINISH: Mill.
TEMP. LIMIT: -40 to 200°F

## **Options**

**Exact Size** 

Blade Action - Parallel (517) or Opposed (518)

Material - 304 Stainless Steel

Face/Bypass - Vertical, Horizontal or Perpendicular

Sleeve - Transition - Sideplate

Vertical Blades

Flange - Front, Rear or Both

Jackshaft (1/2" or 1" diameter, depending on damper size)

Actuators - 120V, 24V, 230V or Pneumatic

Accessories - manual quadrants, standoffs, extended shafts Position Indication - PK1200, PK1201 or integral to actuator

Transformer

**Explosion Proof Housing** 

Pilot Positioner (for pneumatic actuators)

Copper Tubing (for pneumatic actuators)

Tab-Lock Retaining Angles - 1 or 2 sets

Bearings - OIL or Stainless Steel

Axle - Stainless Steel

Security Bars

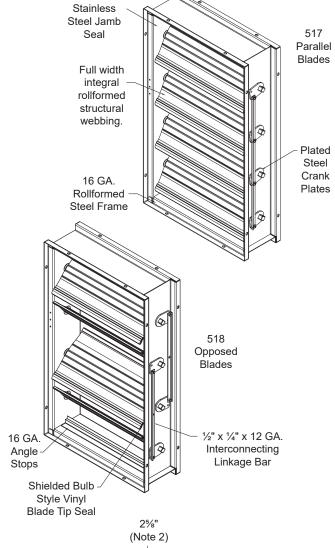
Finishes - Baked Enamel, Baked Epoxy or Prime Coat

### <u>Notes</u>

- 1. Nominal deductions of  $\ensuremath{\mathcal{V}}$  made to the opening size (unless specified as exact size).
- 2. Depending upon damper height, a variable width blade may be required, which could extend to a maximum of 25%" from either face of the damper. Contact the factory if exact dimensions of this variable blade are critical.
- 3. Dampers less than 14" tall are flat head/sill construction to maximize free area.
- 4. Shipping weight is approximately 6.5 lbs/sqft

## Damper Sizes

Panels	Min Panel	Max Single Panel
Parallel Blade	8"W x 6"H	48"W x 72"H
Opposed Blade	8"W x 12"H	48"W x 72"H



Page 1

		(Note 2)		
Otalulasa				Dual In-Jamb Linkage on units
Stainless Steel Pivots	<b>a</b> n 6 :::::::33			30" or wider.
Heavy-Duty /				⁻ ½" Square
Molded Nylon				Plated Steel
Bearings	Ĺ		j	Axles
		Mullion		
		(Typ.)		

Home #	Oh.	Width	Height	Parallel	Opposed	Coalo	Actuator	Interior	Exterior	N.C.	N.O.	TOWAL S
Item #	Qty	Damp	er Size	Blades	Blades	Seals	Model	Act. Lo	cation	Func	tion	<u>Union Made</u>
Arch.	/ Eng.:					EDR:		ECN:		Job:		
Contr	actor:											
	roject:					Date:		DWN:		DWG:		



## Air Leakage

Damper Size

12" W x 48" H

36" W x 36" H

48" W x 36" H

Air Leakage is based on operation between 32° F and 120° F. Tested for air leakage in accordance with ANSI/AMCA Standard 500-D, Figure 5.4. Data are based on a torque of 7 in-lb/ft2 applied to close and seat the damper during the test. All data has been corrected to represent standard air density .075 lb/ft3.

# Parallel (517)

1

1

1 in.

w.g.

1A

1A

1A

#### 4 in. 6 in. 8 in. w.g. w.g. w.g. 1 1 1

1

1

1

1

Leakage	Class	Test	Results

Damper Size	1 in. w.g.	4 in. w.g.	6 in. w.g.	8 in. w.g.
12" W x 48" H	1A	1	1	1
36" W x 36" H	1A	1	1	1
48" W x 36" H	1A	1	1	_

Opposed (518)

## Air Performance

Tested for Air Performance in accordance with ANSI/AMCA Standard 500-D, Figure 5.3. Air performance testing was conducted using opposed blade dampers; the same results can be applied to parallel blade dampers. All data has been corrected to represent standard air density .075 lb/ft3.

Damper Size	9
12" x 12"	

Velocity (fpm)	∆ P (in. w.g.)			
500	0.01			
1000	0.05			
1500	0.11			
2000	0.20			
2500	0.31			
3000	0.45			
3500	0.61			
4000	0.80			
4500	1.01			
5000	1.25			

72"

Dam	ре	r	Size
24'	' v	-	24"

24" x 24"					
Velocity (fpm)	∆ P (in. w.g.)				
500	0.01				
1000	0.03				
1500	0.08				
2000	0.14				
2500	0.21				
3000	0.31				
3500	0.42				
4000	0.55				
4500	0.69				
5000	0.85				

### Damper Size 12" v 48"

12					
Velocity (fpm)	∆ P (in. w.g.)				
500	0.01				
1000	0.05				
1500	0.11				
2000	0.20				
2500	0.32				
3000	0.46				
3500	0.62				
4000	0.81				
4500	1.03				
5000	1.27				

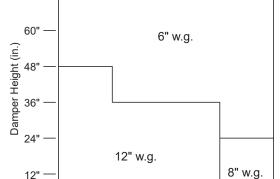
### Damper Size 36" x 36"

Velocity (fpm)	∆ P (in. w.g.)			
500	0.01			
1000	0.02			
1500	0.05			
2000	0.09			
2500	0.16			
3000	0.20			
3500	-			
4000	-			
4500	-			
5000	-			

### Damper Size 48" x 12"

Page 2

Velocity (fpm)	Δ P (in. w.g.)
500	0.01
1000	0.03
1500	0.08
2000	0.14
2500	0.21
3000	0.30
3500	0.41
4000	0.54
4500	0.68
5000	0.84

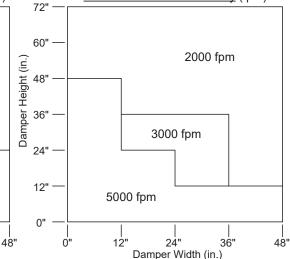


24

Damper Width (in.)

36'

Recommended Max Pressure (in. w.g.)



Recommended Max Velocity (fpm)



Arrow United Industries certifies that the Model 517-518 shown herein is licensed to bear the AMCA Seal. The ratings shown are based on tests and procedures performed in accordance with AMCA Publication 511 and comply with the requirements of the AMCA Certified Ratings Program. The AMCA Certified Ratings Seal applies to Air Leakage and Air Performance ratings only.



0"

12'